# SPECIFICATION SHEET

# Savanna 1200mm Double Tier Wall Hung Vanity

Code: 2406

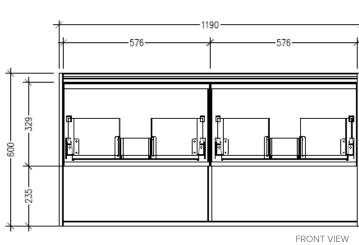


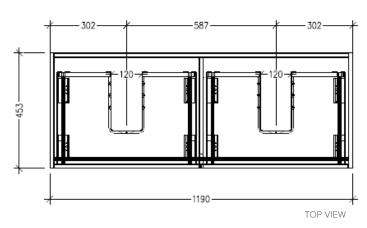
#### Features

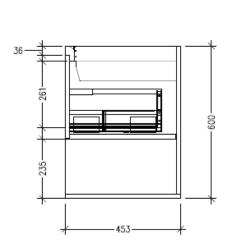
- Wall Hung
- 2 Drawers with Extrusion, 2 Open Shelves
- Double Basin
- Laminate Woodgrain & Solid Colours on MR Board
- Dimensions: H650 x W1200 x D453

**Technical Details** 

Note: All measurements shown are in millimetres. Sizes are nominal.







SIDE VIEW



Head Office: 30 Mill Road, Whanganui Auckland Office: 525 Great South Road, Penrose, Auckland 06 349 0194 | 0800 728 662 www.newtech.co.nz

# SPECIFICATION SHEET

### Savanna 1200mm Double Tier Wall Hung Vanity

Code: 2406

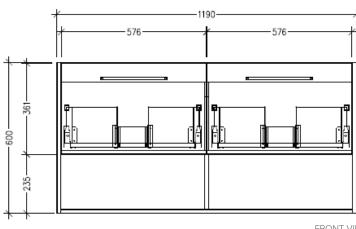


### Features

- Wall Hung
- 2 Drawers with Handle, 2 Open Shelves
- Double Basin
- Laminate Woodgrain & Solid Colours on MR Board
- Dimensions: H650 x W1200 x D453

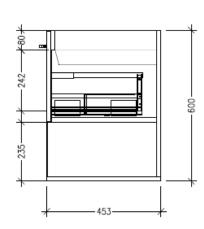
**Technical Details** 

Note: All measurements shown are in millimetres. Sizes are nominal.





302



SIDE VIEW

581

TOP VIEW



# SPECIFICATION SHEET

### Savanna 1200mm Double Tier Wall Hung Vanity

Code: 2406

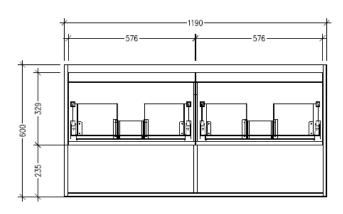


### Features

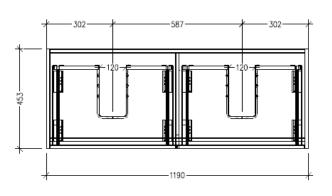
- Wall Hung
- 2 Drawers with Negative Timber detail, 2 Open Shelves
- Double Basin
- Laminate Woodgrain & Solid Colours on MR Board
- Dimensions: H650 x W1200 x D453

**Technical Details** 

Note: All measurements shown are in millimetres. Sizes are nominal.

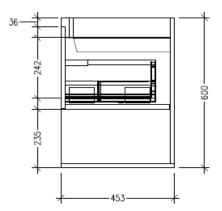


FRONT VIEW









SIDE VIEW