SPECIFICATION SHEET

Francisco Luxe Slim 750 1-Drawer Wall Hung Vanity [5470]



Features

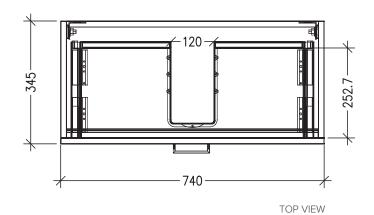
- 1-Drawer Wall Hung Vanity with Slab Top and Designer Drawer Front
- Multiple Slab Top Options Available
- Full Extension Soft Close Drawer with Handle
 Handle upgrade options available
- Designer Drawer Fronts are pre-installed on all vanities
- Dimensions: H420 x W750 x D350

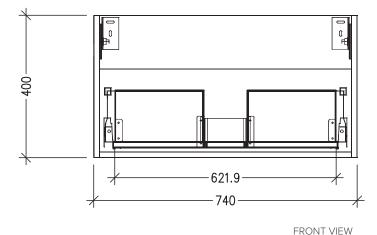
Note: Vessel basins are purchased separately. Limited tap hole positions & vessel basin options.

Note: All measurements shown are in millimetres. Sizes are nominal.

IMPORTANT

For installation, please ensure cabinet is fixed through middle division brackets into solid fixings.





SIDE VIEW



Head Office: 30 Mill Road, Wanganui Auckland Office: 525 Great South Road, Penrose, Auckland 06 349 0194 | 0800 728 662 www.newtech.co.nz

Technical Details

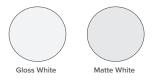
SPECIFICATION SHEET

Slab Top Options

StoneCast Slab Top 750

W750 x D350 x H20

Gloss White - Code: SC Matte White - Code: SCMW



750 350 20mm



Quartz Slab Top 750



Acrylic Solid Surface Slab Top 750 W750 x D350 x H20

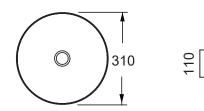
Sierra - Code: SIER



Vessel Basin Options

Note: The Quarto Round 310 basins are the only compatible options available for the Slim Vanities

Quarto Round 310mm H110 x W310 Gloss White - Code: 7331 Matte Black - Code: 7331B






SELECT YOUR TAP HOLE POSITION (Basin Wastes pre-drilled in Quartz Options)

NTH No Tap HolesLTH Left Tap HolesRTH Right Tap Holes



SPECIFICATION SHEET

Designer Drawer/Door Fronts



Auckland Office: 525 Great South Road, Penrose, Auckland 06 349 0194 | 0800 728 662 www.newtech.co.nz