SPECIFICATION SHEET

Harrow Slim 900 1-Drawer Wall Hung Vanity [5528]

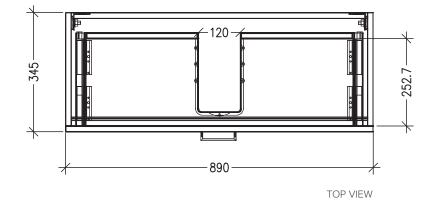


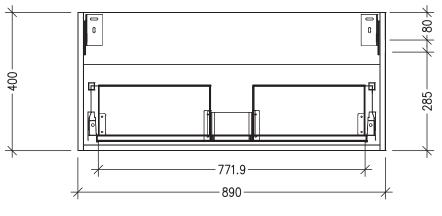
Features

- 1-Drawer Wall Hung Vanity
- StoneCast 50mm Basin
- Full Extension Soft Close Drawer with Handle - Handle upgrade options available
- Dimensions: H420 x W900 x D350

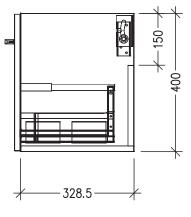
Technical Details

Note: All measurements shown are in millimetres. Sizes are nominal.





FRONT VIEW



SIDE VIEW

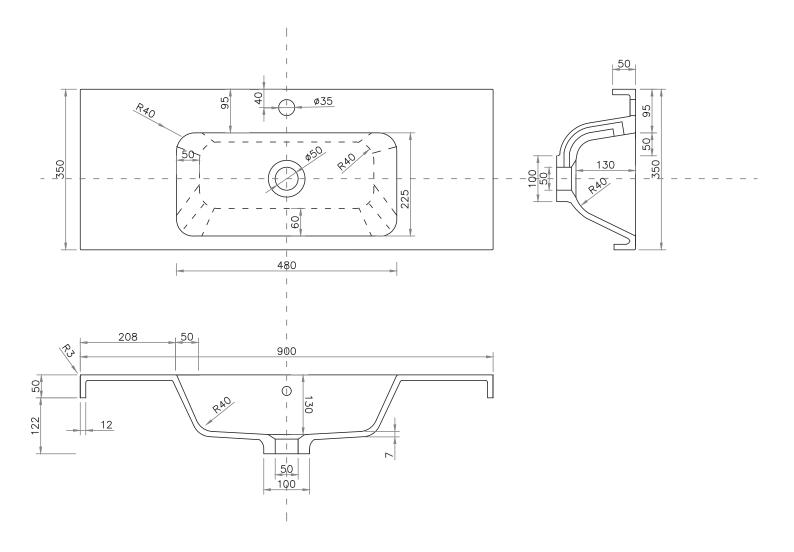


Head Office: 30 Mill Road, Wanganui Auckland Office: 525 Great South Road, Penrose, Auckland 06 349 0194 | 0800 728 662 www.newtech.co.nz

SPECIFICATION SHEET

StoneCast 900 Basin

H50 X W900 X D350





Head Office: 30 Mill Road, Whanganui Auckland Office: 525 Great South Road, Penrose, Auckland 06 349 0194 | 0800 728 662 www.newtech.co.nz