Savanna 1800mm Wall Hung Single Basin Vanity

Code: 2374

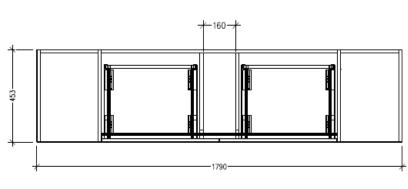


Features

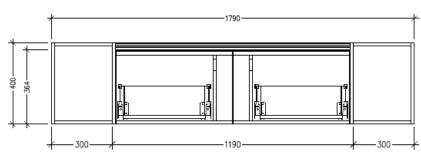
- Wall Hung
- 2 Drawers with Extrusion, 2 Open Shelves
- Centre Basin
- Laminate Woodgrain & Solid Colours on MR Board
- Dimensions: H400 x W1800 x D453

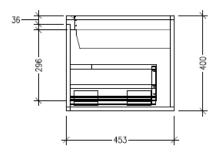
Technical Details

Note: All measurements shown are in millimetres. Sizes are nominal.



TOP VIEW





FRONT VIEW

SIDE VIEW



Savanna 1800mm Wall Hung Single Basin Vanity Code: 2374

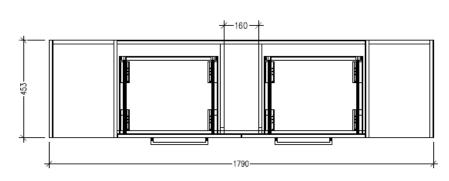


Features

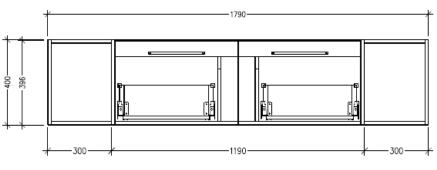
- Wall Hung
- 2 Drawers with Handle, 2 Open Shelves
- Centre Basin
- Laminate Woodgrain & Solid Colours on MR Board
- Dimensions: H400 x W1800 x D453

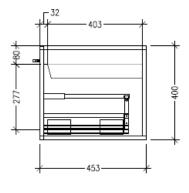
Technical Details

Note: All measurements shown are in millimetres. Sizes are nominal.



TOP VIEW





FRONT VIEW

SIDE VIEW



Savanna 1800mm Wall Hung Single Basin Vanity

Code: 2374

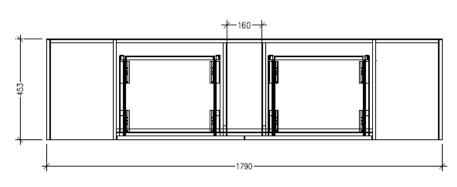


Features

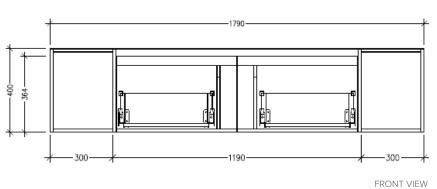
- Wall Hung
- 2 Drawers with negative timber detail, 2 Open Shelves
- Centre Basin
- Laminate Woodgrain & Solid Colours on MR Board
- Dimensions: H400 x W1800 x D453

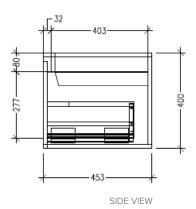
Technical Details

Note: All measurements shown are in millimetres. Sizes are nominal.












Savanna 1800mm Wall Hung Double Basin Vanity

Code: 2378

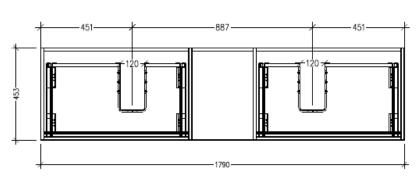


Features

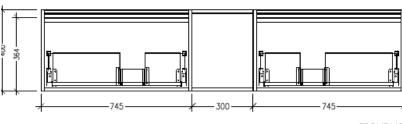
- Wall Hung
- 2 Drawers with Extrusion, 1 Open Shelf
- Double Basin
- Laminate Woodgrain & Solid Colours on MR Board
- Dimensions: H400 x W1800 x D453

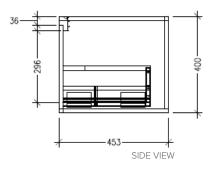
Technical Details

Note: All measurements shown are in millimetres. Sizes are nominal.



TOP VIEW





FRONT VIEW



Savanna 1800mm Wall Hung Double Basin Vanity

Code: 2378

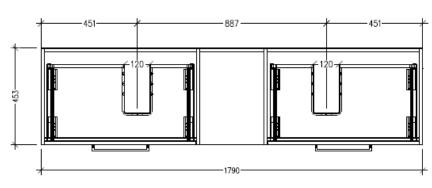


Features

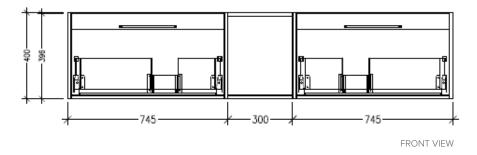
- Wall Hung
- 2 Drawers with Handle, 1 Open Shelf
- Double Basin
- Laminate Woodgrain & Solid Colours on MR Board
- Dimensions: H400 x W1800 x D453

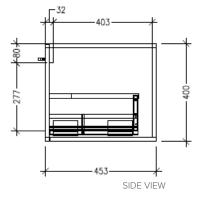
Technical Details

Note: All measurements shown are in millimetres. Sizes are nominal.



TOP VIEW

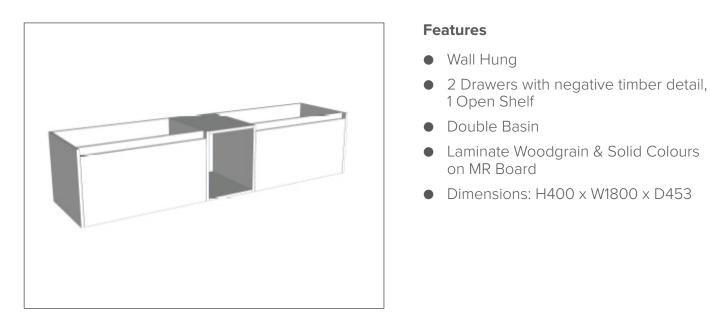






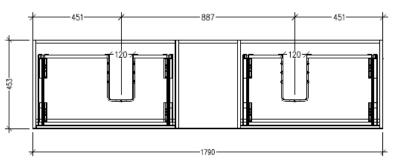
Savanna 1800mm Wall Hung Double Basin Vanity

Code: 2378

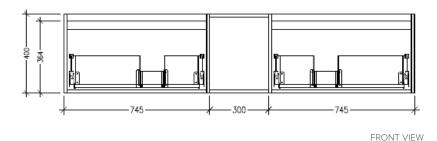


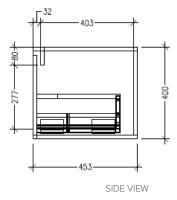
Technical Details

Note: All measurements shown are in millimetres. Sizes are nominal.



TOP VIEW







Head Office: 30 Mill Road, Whanganui Auckland Office: 525 Great South Road, Penrose, Auckland 06 349 0194 | 0800 728 662 www.newtech.co.nz